First Destination Survey

May 2020 Class: All Students

Respondents: N= 2,318

• UG 59% • GR 29% • PR 12%

Sample Size: N= 4,288 Response Rate: 54%





65% of students responded they were employed or continuing their education

Highlights



90% of students responded their employment was very related or somewhat related to their Program of study

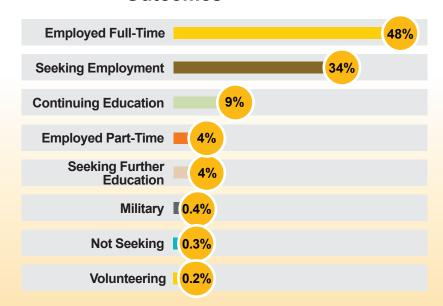


83% of students had one or more co-curricular experiences 25% of these experiences led to an employment offer

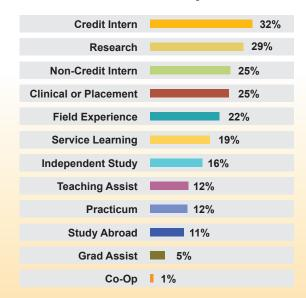


Annual Salary

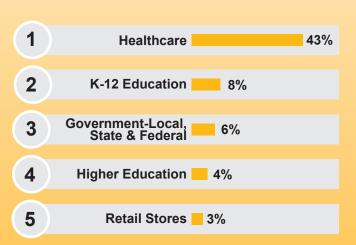
Outcomes



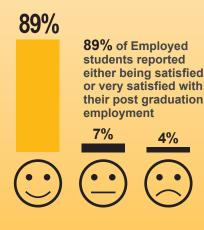
Co-Curricular Experience



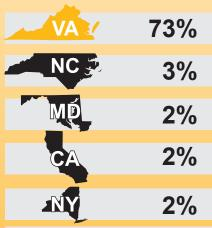
Top Industries



Satisfaction



Top States Students are Employed



Note: The data above represents the top states where students are located for students who reported being employed full or part time